


Google Drive is a free, Web-based office suite and data storage service offered by Google. It allows users to create and edit documents online while collaborating in real-time with other users.

# What do you need? A Google Account!

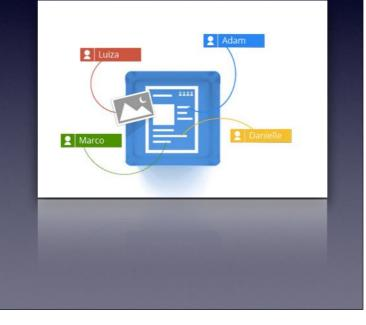
#### ...But what do you <u>get</u> with a Google Account?!?





#### Collaboration

- Who has Access
- What they can do
- Where it can be shared to




Real Time							
	aming - Google Drive	Rondout IPad Accounts	Bong List		<b>.</b>		
		And a state of the second s	and the second se	11fRgeYMmauKi7dRspi3Q/edit#gid=61795163	21☆ 0 =		
		Rondout 🔚 Apple 📑 K12					
Rondout	iPad Accounts	& Info.xisx 👚 🖿			Eric Rizzo +		
		nal Data Toola Add-ona	Help All changes saved	in Drive	Comments 📑 Press		
000	7 1 5 4	30 121 - Ania -	11 - 11 2 4 A	<ul> <li>         ・田・田・田・士・吉 の田田マ・エ・     </li> </ul>	Revision history X		
ans ionoffliannan	LUN 1234				Today, 8:40 PM		
908 1529@rv.csd 909 1530@rv.csd					Eric Ruzzo		
910 1533@rv.csd					October 31, 3:56 PM		
911 1534@rv.csd					October 31, 11:48 AM		
912 1539@rv.csd					benith		
913 1543@rv.csd 914 1544@rv.csd					October 31, 10:10 AM		
915 1545@rv.csd					# bumith		
916 1548@rv.csd					October 30, 3:19 PM		
917 1550@rv.csd 918 1554@rv.csd					October 30, 11:39 AM		
919 1556@rv.csd					erizzo		
920 1566@rv.csd	California1234						
921 1567@rv.csd							
922 1568@rv.csd 923 1572@rv.csd	Karstark1 Washington1234						
924 1575@rv.csd							
925 1576@rv.csd							
926 1577@rv.csd 927 1579@rv.csd							
927 1579(grv.csd 928 1580(grv.csd							
929 1583@rv.csd	Georgia1234						
930 1589@rv.csd							
931 1592@rv.csd 932 1593@rv.csd							
933 1594@rv.csd	Cairo1234						
934 1596@rv.csd							
935 1599@rv.csd 936 1601@rv.csd							
937 1603@rv.csd					Show changes		
Apple ID Pa	sswords - 10th Gr	ade Inventory - 9th Grade In	ventory ~ 8th Grade Inven	tory - 3rd Grade Inventory - 2nd Grade Inventory - 5 4 >	Show more detailed revisions		
	NUT OIL	and the state of t	our crace tive		And Constant of Constant of Constant		

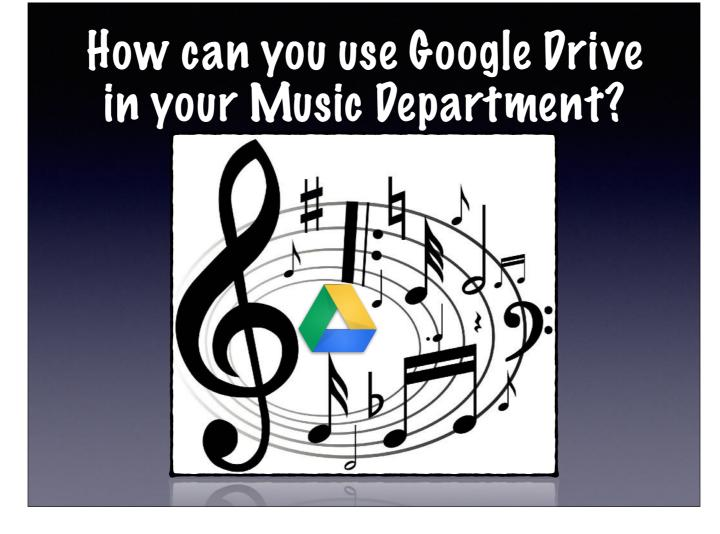


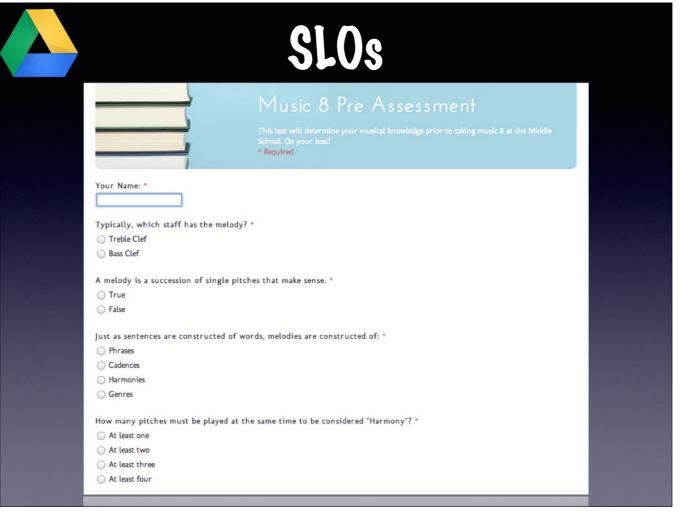


### Weblink

- Email
- Website
- Learning Management System (LMS)
  - iTunes V
  - edmodo
  - Google Classroom
  - Moodle



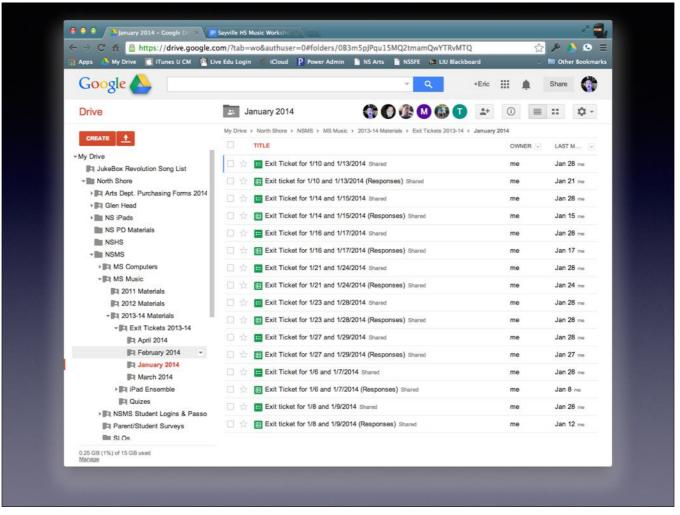




#### Exit tickets

#### Exit Ticket for 3/5 & 3/6/2014

* Required		
Your Name: *		
What's the Formula for a	Major Scale? *	
Cubmit		
Submit Never submit passwords th	rough Google Forms.	
Never submit passwords th	rough Google Forms.	
	This content is neither created nor endorsed by Google.	

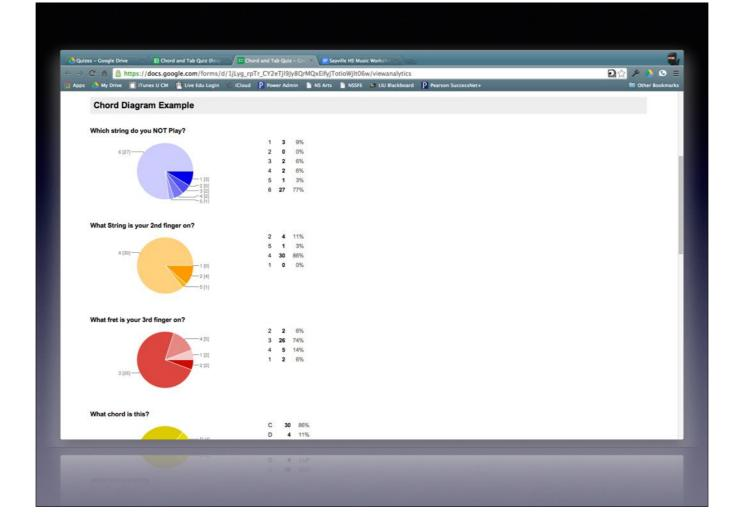


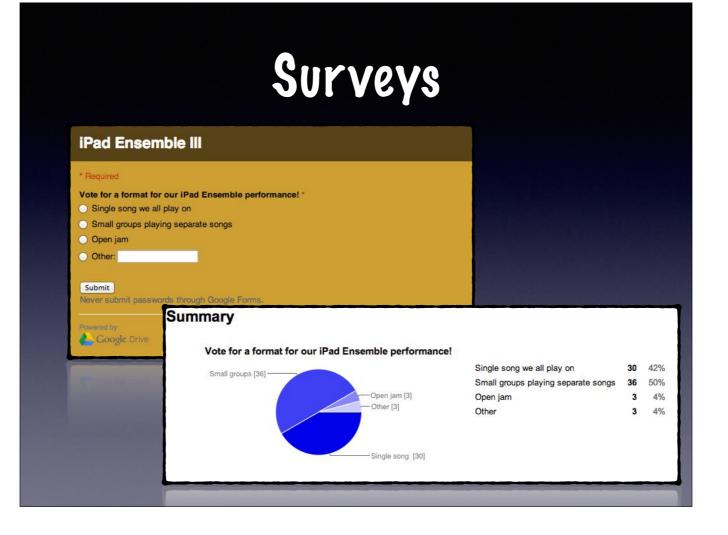
Tablature e	xample
	Intro Gtr. I Riff A-
د. ملز بيز بيل	$\begin{array}{c c} T \\ \hline A \\ \hline B \\ \hline \hline 0 \\ \hline \end{array} \\ \hline 0 \hline 0$
The Above True False	Tablature example begins on an Open String. *
The Note of	ጭታትዓራትጭታትዓራትጭታትዓራትጭታትዓራትጭታትዓራትጭታትዓራትጭታትዓራትጭታትዓራትጭታትዓራት n the 5th string is on what fret? *
Hyper Hyper The note or	ጭቶችያራትጭቶችያራትጭቶችያራትጭቶችያራትጭቶችያራትጭቶችያራትጭቶችያራትጭቶችያራትጭቶችያራት n the 5th fret is on what string? *
Only three s	<mark>ጭትትዓራትሌትትγራትሌትትγራትሌትትγራትሌትትγራትሌትትንዓራትሌትትንዓራትሌትትንዓራትሌትትንዓራት</mark> strings are needed to play this Riff. *

Chord and Tab Quiz (Res	Live Edu Login 🔮 iCloud 👂			and the second			
							Eric Rizzo +
	at Data Tools Form Help g0	ClassFolders Flubaroo All cha	anges saved in Drive			Comments	2. Share
er a 🖥 \$ % 123-	Arial - 10 - B .	Σ & <u>A</u> · ₩ · ⊞ · ⊞ ·	≣・⊥・≣	ΞΞΥΣ-			
0							
D	E	F	G	н	1	J	к
Which string do you NOT Play?	What String is your 2nd finger on?	What fret is your 3rd finger on?	What chord is this?	How many fingers do you need to play this chord?	The Above Tablature example begins on an Open String.	The Note on the 5th string is on what fret?	The note on th is on what
6	4	3	С	3	TRUE	7	4
6	6 4	3	С	3	TRUE	7	
						3	
						7	
2. C						7	
						7	
e	5 4					5	
0							
	3 4						
						7	
6	š 4			3	TRUE	1	
						5	
						7	
						5	
						1	
						-	
e	5 2					7	
147						6	
	4 2 6 4		C		FALSE	3	
	D Which string do you NOT Play? 6 6 6 6 6 6 6 6 6 6 6 6 6 6 6 6 6 6 6	D         E           Which string do you NOT Play?         What String is your 2nd finger on?           6         4           7         7           8         4           6         4           6         4           6         4           7         7           8         4 <td>D         E         F           Which string do you NOT Play?         What String is your 2nd finger on?         What first is your 3nd finger on?           6         4         3           6         4</td> <td>D         E         F         G           What string is your 2nd finger on?         What first is your 3nd finger on?         What string is your 2nd finger on?         What first is your 3nd finger on?         What string is your 2nd finger on?         What first is your 3nd finger on?         What string is your 2nd finger on?         What first is your 3nd finger on?         What string is your 3nd finger on?         C</td> <td>D         E         F         G         H           Which string do you NOT Play?         What String is your 2nd finger on?         What friet is your 3rd finger on?         What chord is this?         How many fingers do you need to play this chord?           6         4         3         C         3           6         4         3         C         3           6         4         3         C         3           6         4         3         C         3           6         4         3         C         3           6         4         3         C         3           6         4         3         C         3           6         4         3         C         3           6         4         3         C         3           6         4         3         C         3           6         4         3         C         3           6         4         3         C         3           6         4         3         C         3           6         4         3         C         3           6         4         3<!--</td--><td>D         E         F         G         H         I           Which string is your 2nd finger on?         What finds is your 3nd finger on?         What chord is this?         How many fingers do you need to by this chord?         The Above Tablatine example to by this chord?           6         4         3         C         3         TRUE           6         4         3         C         3         3</td><td>D         E         F         G         H         I         J           What String is your 2nd finger on?         What fret is your 3nd finger on?         The Above Tibulaure example         The Above Tibulaure example</td></td>	D         E         F           Which string do you NOT Play?         What String is your 2nd finger on?         What first is your 3nd finger on?           6         4         3           6         4	D         E         F         G           What string is your 2nd finger on?         What first is your 3nd finger on?         What string is your 2nd finger on?         What first is your 3nd finger on?         What string is your 2nd finger on?         What first is your 3nd finger on?         What string is your 2nd finger on?         What first is your 3nd finger on?         What string is your 3nd finger on?         C	D         E         F         G         H           Which string do you NOT Play?         What String is your 2nd finger on?         What friet is your 3rd finger on?         What chord is this?         How many fingers do you need to play this chord?           6         4         3         C         3           6         4         3         C         3           6         4         3         C         3           6         4         3         C         3           6         4         3         C         3           6         4         3         C         3           6         4         3         C         3           6         4         3         C         3           6         4         3         C         3           6         4         3         C         3           6         4         3         C         3           6         4         3         C         3           6         4         3         C         3           6         4         3         C         3           6         4         3 </td <td>D         E         F         G         H         I           Which string is your 2nd finger on?         What finds is your 3nd finger on?         What chord is this?         How many fingers do you need to by this chord?         The Above Tablatine example to by this chord?           6         4         3         C         3         TRUE           6         4         3         C         3         3</td> <td>D         E         F         G         H         I         J           What String is your 2nd finger on?         What fret is your 3nd finger on?         The Above Tibulaure example         The Above Tibulaure example</td>	D         E         F         G         H         I           Which string is your 2nd finger on?         What finds is your 3nd finger on?         What chord is this?         How many fingers do you need to by this chord?         The Above Tablatine example to by this chord?           6         4         3         C         3         TRUE           6         4         3         C         3         3	D         E         F         G         H         I         J           What String is your 2nd finger on?         What fret is your 3nd finger on?         The Above Tibulaure example         The Above Tibulaure example

		b Quiz (Responses) ☆ I	and the second		essNet+					
								Eric Rizzo +		
		Edit View Insert Format Data Tools Form Help gClassFolders Fluberoo All changes saved in Drive						Comments 2 Share		
			10 - B I S A - D - E - E -							
	34 - SA	\$ % 123 - Arial -	10 · B I 5 <u>A</u> · ♥ · 田 · ☆ · = =	十 5 日回 7 2 -						
. 0										
	A	8	c	D	E	F	G 4	۶ J		
	ummary:									
	oints Possible		20							
0	verage Points counted		14							
	ubmissions		34							
	lumber of Low									
	coring Questions		3							
				Total Points	Percent	Times Submitted	Emailed Grade?	Which string do you NOT Play?		
	ubmission Time		Your School Email					100 C.		
	2/19/2013 8:17:49		daleyb@live.northshoreschools.org	20	100%	1	x	2		
	2/19/2013 8:17:52 2/19/2013 8:18:56		albertse@live.northshoreschools.org murthak@live.northshoreschools.org	16	80%	1	x	2		
	2/19/2013 8:19:33		woodsa1@live.northshoreschools.org	14	70%	1	×	2		
	2/19/2013 8:19:48		sweeneyk@live.northshoreschools.org	20	100%	1	x	2		
	2/19/2013 8:20:01		teipaulz@live.northshoreschools.org	16	80%	1	×	2		
1	2/19/2013 8:20:20	Joseph Traina	trainaj@live.northshoreschools.org	20	100%	1	x	2		
12	12/19/2013 8:20:21	Matt Potapov	potapovm@live.northshoreschools.org	12	60%	1	×	2		
		Nicholas Giordano	giordanon@live.northshoreschools.org	18	90%	1	x	2		
	12/19/2013 8:20:34		genzaled@live.northshoreschools.org	18	90%	1	×	2		
	2/19/2013 8:20:39		lopezm@live.northshoreschools.org	12 20	60%	1	x	2		
		James Mastakouris Giovanna D'Amico	mastakourisj@live.northshoreschools.org damicog@live.northshoreschools.org	14	70%	-	×	2		
	2/19/2013 8:20:55		salemol@live.northshoreschools.org	16	80%	1	x	2		
	2/19/2013 8:20:56		rubenackere@live.northshoreschools.org	12	60%	1	×	0		
	2/19/2013 8:21:31		drexelw@live.northshoreschools.org	12	60%	1	x	0		
	12/19/2013 8:21:56		innellid@live.northshoreschools.org	20	100%	1	x	2		
	12/19/2013 8:21:57		stalzerj@live.northshoreschools.org	14	70%	1	×	2		
	2/19/2013 8:23:21		murphyj@live.northshoreschools.org	10	50% 60%	1	X	2		
	2/20/2013 8:27:50	Caroline Isabella contessa	knierimh@five.northshoreschools.org contessac@live.northshoreschools.org	12	90%		×	2		
	2/20/2013 8:28:54		sheridanc@live.northshoreschools.org	12	60%					
		Stephanie Argyropoulos	argyropouloss@live.northshoreschools.org	12	60%					
	2/20/2013 8:29:28		vaccarop@live.northshoreschools.org	10	50%					
1	2/20/2013 8:29:44	Chris Garlamd	garlandc@live.northshoreschools.org	14	70%			-		
		1 1 44	100 01 1 1	^	0.00	C1	uba	1		
+	Student	Submissions - All Grades -	1A -				100	200		

	C 🐔 🙆 https://e	docs.google.com/spre	adsheets/d/1Jh_J237fntA4	w02IUkNFkWnssJZ6as9LEVq0u35	ij9ug/edit#gid=1296050186		D☆ 0 =
E Apps			Apple 👖 K12 Guide to go:				and the second se
	and the second		Responses) 🛧 🖿	*			Eric Rizzo +
			fools Form Add-ons He				Comments
	erat :	% .000_ 123 - /	vrial - 10 - I			Σ -	
fx   T	imestamp						
	A	8	c	D	E	F	G
1	Timestamp	Your Name:	Typically, which staff has the melody?	A melody is a succession of single pitches that make sense.	Just as sentences are constructed of words, melodies are constructed of:	How many pitches must be played at the same time to be considered "Harmony"?	Playing three or more n simultaneously is called a
2	5/19/2014 8:23:26	Amanda Woods	Treble Clef	TRUE	Phrases	At least two	TRUE
3	5/19/2014 8:24:24		Treble Clef	TRUE	Phrases	At least two	TRUE
4	5/19/2014 8:23:36	Daniella Genzale	Treble Clef	TRUE	Phrases	At least two	TRUE
5	5/19/2014 8:22:58		Treble Clef	TRUE	Phrases	At least two	TRUE
6	5/19/2014 8:23:43		Treble Clef	TRUE	Phrases	At least two	TRUE
7	5/19/2014 8:22:53		Treble Clef	TRUE	Phrases	At least two	TRUE
8		Giovanna D'Amico	Treble Clef	TRUE	Phrases	At least two	TRUE
9	5/19/2014 8:22:44	and the second se	Treble Clef	TRUE	Phrases	At least two	TRUE
10		James Mastakouris	Treble Clef	TRUE	Phrases	At least two	TRUE
11 12	5/19/2014 8:24:00 5/19/2014 8:23:00		Treble Clef Treble Clef	TRUE	Phrases Phrases	At least two At least two	TRUE
13	5/19/2014 8:23:36		Treble Clef	TRUE	Phrases	At least two	TRUE
14	5/19/2014 8:23:13		Treble Clef	TRUE	Hamonies	At least two	TRUE
15	5/19/2014 8:24:00		Treble Clef	TRUE	Phrases	At least two	TRUE
16	5/19/2014 8:25:07		Treble Clef	FALSE	Phrases	At least two	TRUE
17	5/19/2014 8:22:32	Michael Gilligan	Treble Clef	TRUE	Phrases	At least two	TRUE
18	5/19/2014 8:25:36	Morgan Lopez	Treble Clef	TRUE	Phrases	At least two	TRUE
19	5/19/2014 8:20:50	Nick Giordano	Treble Clef	TRUE	Phrases	At least two	TRUE
20	5/19/2014 8:53:40	Rizzo	Treble Clef	TRUE	Phrases	At least two	TRUE
21	5/19/2014 8:24:29		Treble Clef	TRUE	Harmonies	At least two	TRUE
22	5/19/2014 8:22:58	and a standard of the standard	Treble Clef	TRUE	Harmonies	At least two	TRUE
23	5/20/2014 22:02:20		Treble Clef	TRUE	Phrases	At least one	TRUE
24	5/22/2014 8:56:25	Morgan Lopez	Treble Clef	TRUE	Phrases	At least two	TRUE
25							
28 27							
27 28							
							1414
+	E Student Sub	missions - Grades -					
+	-						





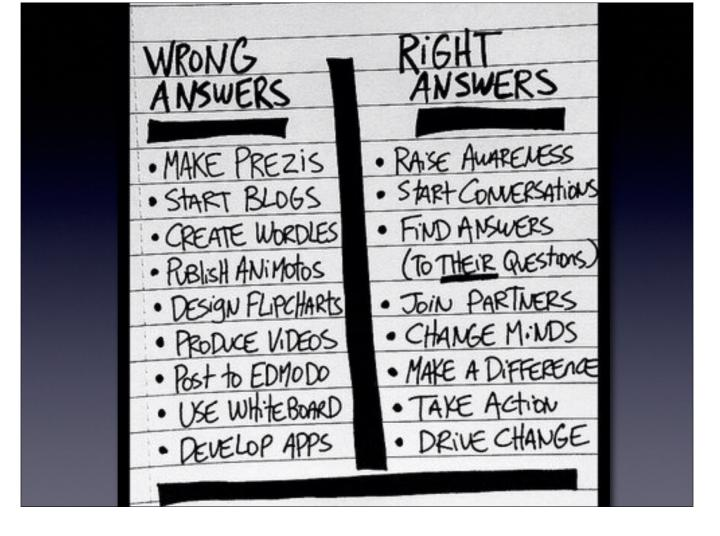


## iPad Ensemble 1





WHAT DO YOU WANT KIDS TO DO WITH TECHNOLOGY? WRONG Righ ANSWERS



 Post to EDMODO
 USE WHITE BOARD · MAKE A DIFFERENCE · TAKE Action · DRIVE CHANGE · DEVELOP APPS TECHNOLOGY is A TOOL, NOT A LEARNING OUTCOME.

